dreamio...

EPSON



Home Projector **EMP-TW500**

Executive Visualife















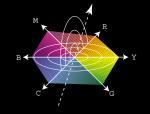
Quality movies with an attractive style

The EMP-TW500 is a remarkable projector that uses three wide liquid-crystal panels (1280x720 pixels) together with the ColorReality II image-processor to duplicate high-definition images in clear, rich, beautiful color.



Color correction along 6 separate axes

With EPSON's original algorithm, the EMP-TW500 is uniquely equipped to adjust hue and chroma independently along 6 separate axes of light and color - Red, Green, Blue, Cyan, Magenta and Yellow.



EPSON Cinema Color Editor

The EMP-TW500 can be connected via a USB Cable, network connection or serial cable to a personal computer, allowing for the adjustment of image-quality settings using EPSON's Cinema Color Editor software.

With the EMP-TW500's memory capability, up to 18 different settings can be saved on the projector and sent to a PC for adjustment and storage. Likewise, settings saved on a PC for a particular movie can be uploaded to the projector's memory for use in your home theatre.



6 Color Modes and an extensive range of brightness control

Through 6 selectable projection modes - Dynamic, Living Room, Natural, Theatre, sRGB and Theatre Black - the EMP-TW500 projects the highest quality images for your viewing environment. Using lamp power, the Cinema Filter and an iris, brightness can be controlled and adjusted through a range of 350 and 1000 lumens so smoothly the viewer is unaware of any changes in the image.

Multiple Control Software

The highly acclaimed EMP Monitor and EMP Network Manager make it possible to fine-tune the image-quality from anywhere in the room.

Power Zoom / Power Focus

Zoom and focus adjustments are made simple with the ergonomic remote control.

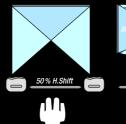
1.5x Wide-angle zoom lens with widerange vertical and horizontal lens shift

The exquisite EMP-TW500 makes itself at home in a wide range of locations around the room without sacrificing image-quality or altering screen dimensions using the highly versatile lens shift feature. Equipped with a 1.5x wide-angle zoom lens, the EMP-TW500 allows a richly detailed, 80-inch image to be enjoyed from as little as 2.4m from the viewing surface.

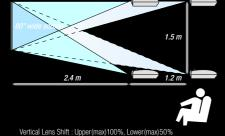
The built-in motion adaptive Faroudja chip converts Interlaced images to

Progressive format, reducing jaggies along the diagonal edges within the

image. DCDi helps to smooth annoying image distortions making your



Horizontal Lens Shift: 50%



Ergonomic remote control

The EMP-TW500's ergonomically designed remote control was designed for comfort and ease of use. The use of all functions including power zoom and focus are made effortlessly from the comfort of your favourite chair.



EPSON's Realization of Functional, High-Quality Pictures

Motion adaptive I/P conversion: Faroudja DCDi

movie watching experience as enjoyable as possible.



10-bit color processing

Devices such as the 10-bit A/D Converter, 10-bit Chromatic Decoder and 10-bit Drive LCD all aid in the projection of rich color and smooth gradation, helping to bring images to life.

Dynamic black and white level enhancer

The delicate balance between the tones of black and white are represented accurately through the enhancement of black and white levels in the screen image.



Home Projector EMP-TW500

Specification

-		
Model		EMP-TW500
Part Number		V11H139052
Projection System		EPSON Original 3-LCD Prism Technology
LCD	Panel Size	0.7" wide (x3)
	Pixel Number	1280 x 720 x 3
	Native Resolution	720p
Aspect Ratio		16:9
Brightness (Typical)		1000 ANSI Lumens (Dynamic/Living Room Mode)
Contrast Ratio		1200:1
Screen Size (Projected	Distance)	30" to 300" diagonal (0.87 to 13.65m)
Projection Lens	Type	Powered: Zoom/Focus
	F-number	2.1-4.3
	Focal Length	21.4-31.7mm
	Zoom Ratio	1:1.5
Lens Shift	Horizontal	50% Left / Right
	Vertical	100% Upwards / 50% Downwards
Lamp	Туре	UHE 200W
	Life (Typical)	3000 Hours (Natural/sRGB/Theatre Mode)
Keystone Correction		Vertical: +/- 15°
Effective Scanning Frequency Range	Pixel Clock	13.5 to 81 MHz
	Horizontal	15 to 60 KHz
	Vertical	50 to 85 Hz
Analog RGB Input	Input Terminal	Mini D-sub 15pin x 1
	Supported Resolution	VGA, SVGA, XGA
Video Input	Input Terminal	HDMI x 1, 3-RCA x 2 / D4-Video x 1 (Component),
		RCA x 1(Composite), Mini DIN x 1 (S-Video)
	Input Signal	NTSC, NTSC4.43, PAL, M-PAL, N-PAL, PAL60, SECAM
		SDTV / HDTV: 480i (525i), 480p (525p), 720p(750p), 1080i (1125i)
Control I/O	RS-232C	Mini D-sub 9pin x 1
	USB	USB Type B x 1
	Network	RJ45 x 1
	Trigger Out	Stereo Mini Jack x 1
Operating Temperature		5°C to 35°C (41°F to 95°F)
Power Supply Voltage		100-240V +/- 10%, 50/60Hz AC
Maximum Dimension		450(W) x 345(D) x146mm(H)
Weight		6.2 kg / 13.8 lbs
Fan Noise		27 dB (Natural/sRGB/Theatre Mode)
Accessories		Power cord, remote control (battery included), USB cable, cable cover
		EPSON Cinema Color Editor CD-ROM, user's manual, quick reference quide

Projection Distance

,		
Diagonal Screen Slze(inches)	Wide(cm)	Tele(cm)
30	87	133
40	118	179
60	179	270
80	240	361
100	301	452
150	453	681
200	606	909
200	044	4005

Options & Accessories

ELPLP28 Replacement Lamp Part No.: V13H010L28

> ELPAF04 Air Filter Set Part No.: V13H134A04

ELPSC14 80" HD Format Tripod Screen Part No.: V12H002S14

All products and brand names herein are for identification purpose only and may be the trademarks or registered trademarks of their respective owners. EPSON disclaims any rights in those marks. All images in this brochure are simulated. Specifications are subjected to change without notice.

Connector Panel



EPSON India Pvt.Ltd. Tel: (91) 080-532-1266 Fax: (91) 080-558-1799 www.epson.co.in

PT EPSON Indonesia Tel: (62) 021-572-3161 Fax: (62) 021-572-4357 www.epson.co.id

MALAYSIA

EPSON Trading (M) Sdn.Bhd Tel: (60) 03-5628-8288 Fax: (60) 03-5628-8388 www.epson.com.my

PHILIPPINES

EPSON Philippines Corporation Tel: (63) 02-813-6567 Fax: (63) 02-811-1163 www.epson.com.ph

SINGAPORE

EPSON Singapore Pte Ltd
Tel: (65) 6472-2822 Fax: (65) 6472-4291 www.epson.com.sg

THAILAND/INDO-CHINA EPSON (Thailand) Co., Ltd Tel: (66) 02-670-0680 Fax: (66) 02-670-0688 www.epson.co.th

Dealer's Stamp:

